
PMEX UPDATE (Morning)










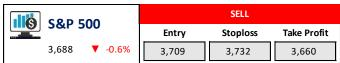
10s	GOLD		SELL			
11.5 959.9 64800.0			Entry	Stoploss	ss Take Profit	
5	1,646	▼ -0.6%	1,650.50	1,656.82	1,633.90	
				•		



















GBP-USD	SELL			
GBP-03D	Entry	Stoploss	Take Profit	
\$1.0501 ▼ -3.3%	1.0575	1.0605	1.0385	

Major Headlines

Oil claws back some losses but strong dollar caps gains

Oil prices rose modestly in early trade on Monday after sliding U.S. stock futures remained little changed during Sunday's to eight-month lows last week weighed down by a surging evening deals, after major benchmark averages finished the U.S. dollar and fears sharp interest rate hikes globally would previous week at 3-month lows as surging interest rates and spark a recession and hit fuel demand. The dollar index slowing global growth soured risk sentiment. By 7:00pm ET climbed to a fresh 20-year high on Monday, capping oil see more... (11:00pm GMT) Dow Jones Futures were flat while see more...

Recession Fears

Gold and copper prices retreated further on Monday as the USD/JPY renews intraday high around 143.60 as Tokyo opens GBP/USD consolidates intraday losses around the recently dollar notched a new 20-year high amid growing fears of for Monday, extending Friday's recovery moves. In doing so, rising interest rates and a potential economic recession. the yen pair also reverses the previous day's pullback from Metal markets plummeted last week after the U.S. see more...

Dow Futures Trade Flat After Indices Finish at 3-Month Lows

Gold Pinned Below \$1,650, Copper Extends Losses on USD/JPY marches towards 144.00 on firmer yields, risk- GBP/USD licks its wounds at record low amid pessimism over aversion ahead of Fed Chair Powell's speech

the 24-year high, triggered by Japan's intervention to see more...

EUR/USD dribbles at 20-year low around 0.9700, ECB vs. Fed, Italy's election results eved

EUR/USD bears take a breather at the lowest levels since September 2002, around 0.9700 by the press time, amid early Monday morning in Asia. The major currency pair slumped the most in eight days on Friday while refreshing the see more...

UK, risk-aversion

flashed record low near 1.0340, as bears fear the Bank of England's (BOE) intervention. That said, the Cable pair picks up bids to 1.0560 by the press time of Monday's Asian see more...

Abbasi and Company (Private) Limited

FOREX MARKET'S STATISTICS

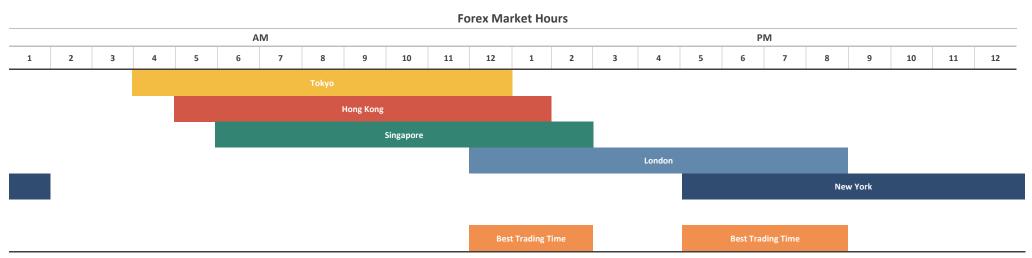


Event	Dates	Time	Currency	Importance	Actual	Forecast	Previous
German GDP (QoQ) (Q3)	26-Sep-22	11:00 AM	EUR	High Volatility		0.1%	0.1%
German Ifo Business Climate Index (Sep)	26-Sep-22	1:00 PM	EUR	High Volatility		87.0	88.5
ECB President Lagarde Speaks	26-Sep-22	6:00 PM	EUR	High Volatility			
Fed Chair Powell Speaks	27-Sep-22	4:30 PM	CNY	High Volatility			
ECB President Lagarde Speaks	27-Sep-22	4:30 PM	AUD	High Volatility			
Core Durable Goods Orders (MoM) (Aug)	27-Sep-22	5:30 PM	USD	High Volatility		0.2%	0.2%
CB Consumer Confidence (Sep)	27-Sep-22	7:00 PM	CAD	High Volatility		104	103.2
New Home Sales (Aug)	27-Sep-22	7:00 PM	EUR	High Volatility		500K	511K
Retail Sales (MoM) (Aug)	28-Sep-22	6:30 AM	AUD	High Volatility		0.3%	1.3%
ECB President Lagarde Speaks	28-Sep-22	12:15 PM	EUR	High Volatility			
Pending Home Sales (MoM) (Aug)	28-Sep-22	7:00 PM	USD	High Volatility		-1.0%	-1.0%
Fed Chair Powell Speaks	28-Sep-22	7:15 PM	USD	High Volatility			
Crude Oil Inventories	28-Sep-22	7:30 PM	USD	High Volatility			1.142M
BoJ Monetary Policy Statement	29-Sep-22	5:30 PM	USD	High Volatility		-0.6%	-0.6%
BoJ Press Conference	29-Sep-22	5:30 PM	USD	High Volatility		215K	213K
SNB Interest Rate Decision (Q3)	29-Sep-22	5:30 PM	CAD	High Volatility		-0.10%	0.10%
SNB Monetary Policy Assessment	29-Sep-22	6:00 PM	NZD	High Volatility			
Manufacturing PMI (Sep)	30-Sep-22	6:30 AM	CNY	High Volatility		49.2	49.4
Caixin Manufacturing PMI (Sep)	30-Sep-22	6:45 AM	CNY	High Volatility		50.2	49.5
Interest Rate Decision	30-Sep-22	9:30 AM	INR	High Volatility		5.90%	5.40%
GDP (QoQ)	30-Sep-22	11:00 AM	GBP	High Volatility			-0.1%
GDP (YoY)	30-Sep-22	11:00 AM	GBP	High Volatility			2.3%
German Unemployment Change (Sep)	30-Sep-22	12:55 PM	EUR	High Volatility		20K	28K
CPI (YoY) (Sep)	30-Sep-22	2:00 PM	EUR	High Volatility		9.6%	9.1%
Core PCE Price Index (MoM) (Aug)	30-Sep-22	5:30 PM	USD	High Volatility		0.4%	0.1%

Source: Investing.com

Abbasi and Company (Private) Limited

DISCLAIMER



Note: This chart shows the normal forex trading times of all the major forex trading centers across the globe in Pakistan Standard Time.



Sources: ACPL Research, Forexmarkethours, Dailyfx, Ig

Abbasiand Company (Private) Limited

DISCLAIMER

This report has been prepared by Abbasi and Company (Private) Limited and is provided for information purposes only. Abbasi and Company (Private) Limited (ACPL) is engaged in brokerage business of commodities futures in Pakistan and to provide the trading/ execution facility on Pakistan Mercantile Exchange (PMEX). There is risk of loss in trading in derivatives (futures). The author, directors and other employees of Abbasi and Company (Private) Limited and its affiliates cannot be held responsible for any loss in trading. Futures; futures on margin carries a high level of risk and may not be suitable for all investors. The high degree of leverage can work against the investor/ traders. Before deciding to invest in Commodity derivatives, you should carefully consider your investment objectives, level of experience, and risk appetite. The possibility exists that you could sustain a loss of some or all of your initial investment and therefore you should not invest money that you cannot afford to lose. You should be aware of all the risks associated with futures trading in commodities and other financial products. We take no responsibility for any loss made in investment on any instruments through us. In any event Abbasi and Company (Private) Limited, its affiliates, agents will not be liable to anyone for any loss made or action taken for investment/ trading. Abbasi and Company (Private) Limited, its affiliates, directors and employees cannot be held responsible for any loss in trading due to any problem in connectivity; failure of system; technical problem in the software or any other reason whatever.

All the reports/ recommendations/ trading calls/ opinions are advisory in nature and contains the opinions of the author, which are not to be construed as investment advices. The author, directors and other employees of Abbasi and Company (Private) Limited and its affiliates cannot be held responsible for the accuracy of the information presented herein or for the results of the positions taken based on the opinion

Derivatives trading involve substantial risk. The valuation of the underlying may fluctuate, and as a result, clients may lose their entire original investment. In no event should the content of this research report be construed as an express or an implied promise, guarantee or implication by, or from, Abbasi and Company (Private) Limited that you will profit or that losses can, or will be, limited in any manner whatsoever. Past results are no indication of future performance. The information provided in this report is intended solely for informative purposes and is obtained from sources believed to be reliable. Information is in no way guaranteed. No guarantee of any kind is implied or possible where projections of future conditions are attempted. Investments in securities market are subject to market risks, read all the related documents carefully before investing.

All rights reserved by Abbasi and Company (Private) Limited. This report or any portion hereof may not be reproduced, distributed, or published by any person for any purpose whatsoever. Nor can it be sent to a third party without prior consent of Abbasi and Company (Private) Limited. Action could be taken for unauthorized reproduction, distribution, or publication.

The research analyst, primarily involved in the preparation of this report, certifies that (1) the views expressed in this report accurately reflect his/her personal views about the subject commodity/index /currency pair and (2) no part of his/her compensation was, is or will be directly or indirectly related to the specific recommendations or views expressed in this report.

DISCLOSURE

Following exchange rates are used to convert investment and profit values:

USD/PKR: 239.9JPY/PKR: 1.69

To arrive at our Target Price, Abbasi & Company (Private) Limited uses following methods:

- Technical Analysis
- Fundamental Analysis

Furthermore, profit and returns are inclusive of all expenses including PMEX Fee, ACPL Fee & Sales Tax

RESEARCH DISSEMINATION POLICY

Abbasi & Company (Private) Limited endeavors to make all reasonable efforts to disseminate research to all eligible clients in a timely manner through either physical or electronic distribution such as email, fax mail etc. Nevertheless, all clients may not receive the material at the same time.

PREPARED BY

Muhammad Salman Phone: (+92) 42 38302028

EXI: 110

Email: salman@abbasiandcompany.com

RESEARCH DEPARTMENT

6 - Shadman, Lahore Phone: (+92) 42 38302028; Ext: 116, 117 Email: research@abbasiandcompany.com web: www.abbasiandcompany.com

HEAD OFFICE

6 - Shadman, Lahore Phone: (+92) 42 38302028

Email: support@abbasiandcompany.com web: www.abbasiandcompany.com